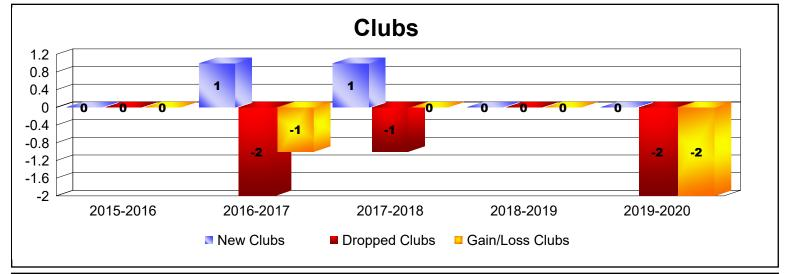
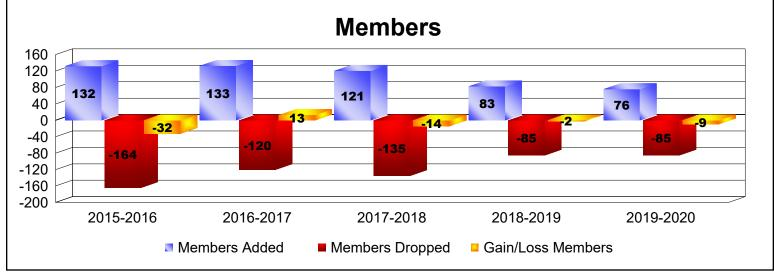
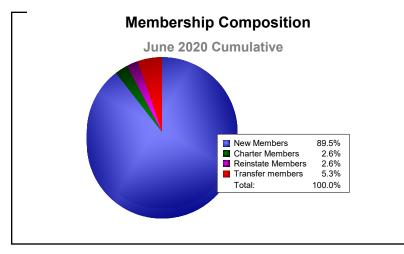
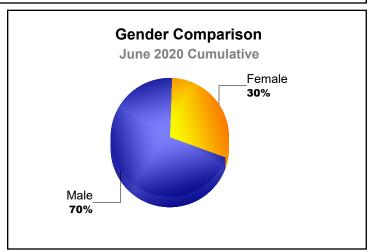
District 42 As of June 2020 Cumulative

Year	New Clubs	Dropped Clubs	Gain/ Loss Clubs	New Members	Charter Members	Reinstate Members	Transfer Members	Total Member Added	Total Members Dropped	Gain/ Loss Members
2015-2016	0	0	0	106	3	21	2	132	-164	-32
2016-2017	1	-2	-1	103	22	1	7	133	-120	13
2017-2018	1	-1	0	94	20	4	3	121	-135	-14
2018-2019	0	0	0	79	1	2	1	83	-85	-2
2019-2020	0	-2	-2	68	2	2	4	76	-85	-9
Average	0	-1	-1	90	10	6	3	109	-118	-9









MBR0065 Page 1 of 1 7/7/2020 3:47:33AM